
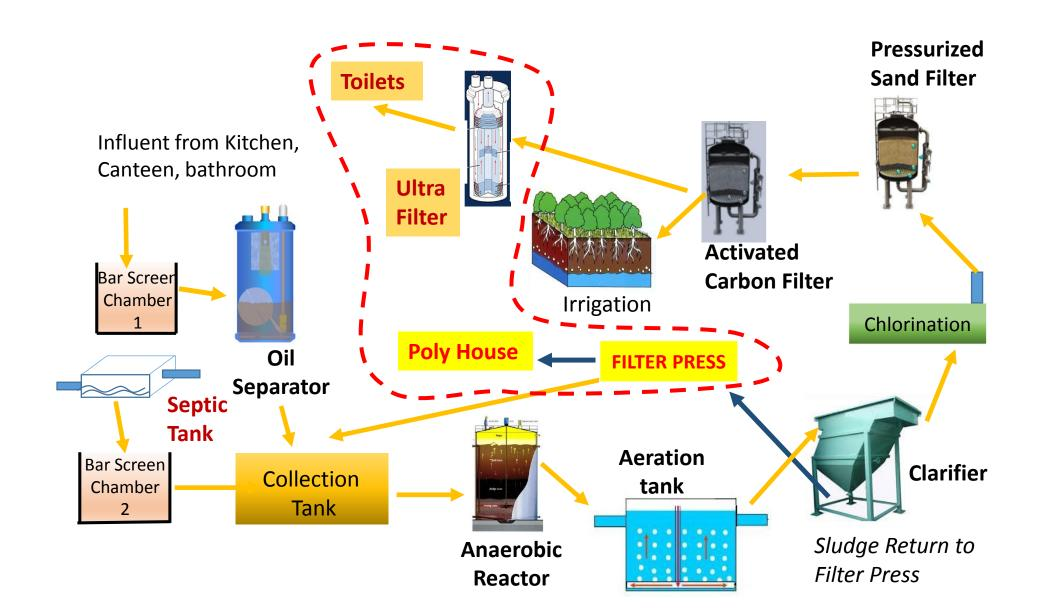
## **Present ETP Plant**



#### ETP Plant - Layout




#### New Filter Press Unit



#### Treated Water - Flushing



### **Laboratory Facilities**



Regular Testing Lab at ETP & Advanced Lab at the School of Biotechnology

# **STP Test Report - After Treatment**

#	PARAMETER	ACF out	KSPCB LIMITS	UF out	KSPCB LIMITS
1	pН	7.33	5.5 - 9	7.42	6.5 – 8.5
2	Oil and Grease (mg/L)	2.3	10	<1	1
3	COD (mg/L)	24.9	250	19.9	
4	B O D (mg/L) (3 days at 27 ° C)	5.04	<30	<2	<3
5	Total Suspended Solids	18	100	<1	20